## Card Memory

A matching game with a deck of cards.

- Put all of the cards face down on the floor or table
- Take turns picking two cards to turn over
- Match cards that have the same number or face value

#### Guess What I See!

- Pick an object and say, "Guess what I see."
- Your child has to ask a question like "What colour is it?" and you tell them the colour
- Your child can ask as many questions as they need to until they guess the object



Then it is their turn!

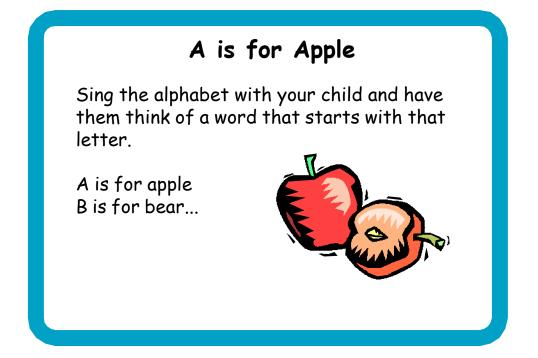
## Textures Around Us

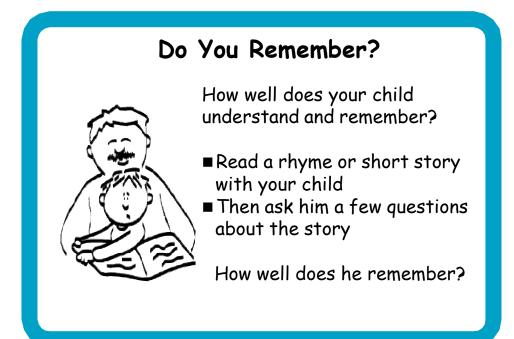
Your child may enjoy finding different textures.

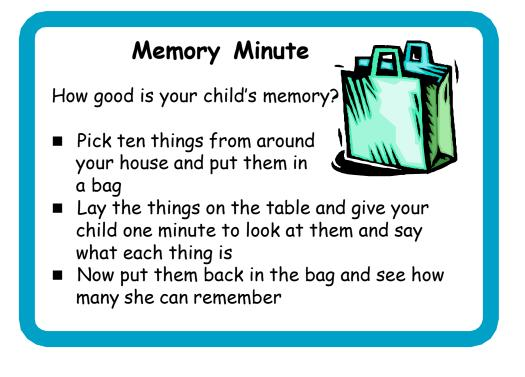
Ask him to find something...

- Soft a piece of fur
- Rough a piece of firewood
- Smooth a mirror
- Scratchy sandpaper

Talk about how the textures are different.







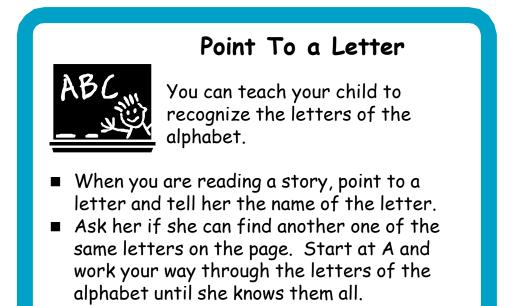
## Memorizing

Have your child memorize something.

You can start with...

- His full name
- His phone number
- His house number and address

Or you can have him memorize a favourite nursery rhyme or poem that he knows.



# Writing Your Name

Kids love to write their name! It makes them feel big!

- Write your child's name on a piece of paper
- Give him a pencil and let him trace over the letters of his name
- When he is ready, he can try writing on his own





#### Letters, Letters

Teach your child the letters of the alphabet by making letters.

You can...

- Cut letters out of newspapers or magazines and glue them onto cardboard
- Make letters by cutting them out of felt or paper
- Or you can buy wooden or magnetic letters at the store

## **Reading Corner**

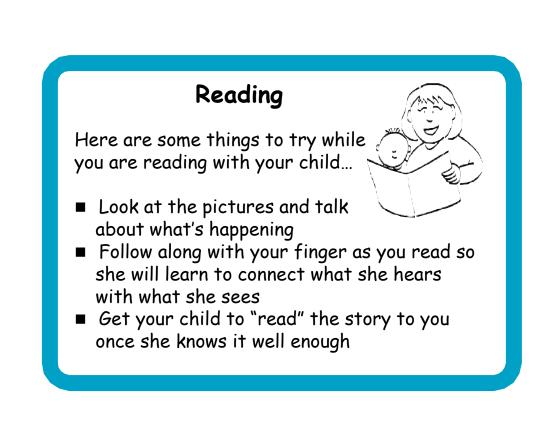
Having a cozy place to read books is a great way to encourage your child to read.

Here is what you can do...

- Find a shelf or corner where you can put all your child's books
- Put down some cushions or a chair where you can both cuddle up and

Read! Read! Read!



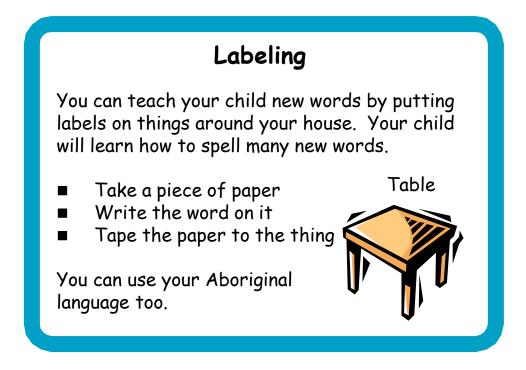


## **Greeting Cards**

Kids love to get and give greeting cards. You can buy cards at the store or you can make your own. Here's how...



- Fold a piece of paper in half
- Have your child write their message in the card. They may need help with the words.
- Get creative decorate the card with drawings, or cut pictures and words out of magazines...



## Drawing and Colouring

Kids love to scribble and those first scribbles on paper (or the wall!?) are the start of their writing.

- Give your child paper and crayons to scribble, draw and colour with.
- Hang up his "artwork" so everyone can admire it!



# Be a Role Model

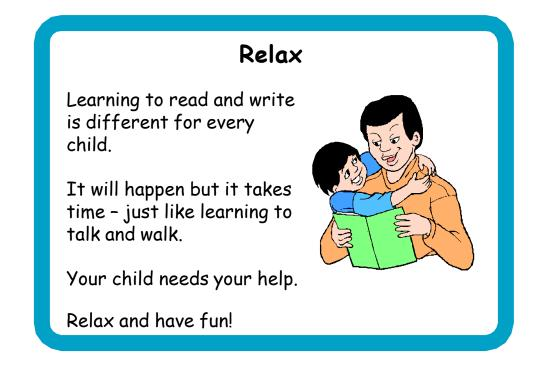
The best way to show your child that reading is important is for him to see you reading! So be a role model!

You can read:

- Books and magazines
- Newspapers
- Letters
- Signs



Talk about what you are reading. Parents who read have kids who learn to read.



# Make a Book

Make a book with your child.

Use construction paper, markers, and pictures from your photo albums or from magazines.

Have your child add his own drawings.

Start out with a small project that won't take more than 15 minutes.



#### Favourite Food Book

Make a book with all your child's favourite foods in it.

Have your child draw the pictures and you write the words.

You can also cut pictures out of old magazines.





# Sally Sock

Try this game to build your child's imagination and memory.

You start off by saying, "I see that Sally Sock is wearing a \_\_\_\_\_." Fill in the blank with a piece of clothing.

Ask your child to repeat the line and add a new piece of clothing. The game ends when one person forgets an item of clothing on the list.

## Maps

Make a map of your community or neighborhood with your child. Include places like the park, school, stores, church, family and friends' houses.



Ask your child to move a toy person, car or snowmobile around the map by following your directions. Then get her to give the directions and you do the "driving."

## Writing Bag

You can make a neat bag for your child to practice their letters.

You will need:

- a clear, plastic Ziploc bag
- some chocolate pudding!

Put some pudding in the bag and seal it tight. Now let your child have fun using his finger to make the letters of the alphabet.

#### **Tell Family Stories**

Your child loves to listen to family stories. Tell her stories about:

- When she was born
- When you were young

Have elders and grandparents tell stories about how it was when they were growing up.

